









#### **Catalog Number Example**

BASO4.0-PDT-BL-30K-010V-955LF-ST-96IN

# **A** RANGE

S BASO 4.0 BASO4.0

<b>B</b> MOUNTING	
Surface	SUR
<b>QS</b> Pendant	PDT

# **Pendant**

<b>G</b> COLOR	
<b>os</b> White	WH
os Black	BL

#### O CCT

<b>0S</b> 3000 K	3 0 K
<b>95</b> 3500 K	3 5 K

#### DIMMING

•		
QS 0-10	V 1%	0 1 0 V

#### **G** OUTPUT LM/FT

<b>©</b> S 500 lm/ft 100% ↓	0	5	0	0	L	F
0S 955 lm/ft 100% ↓	0	9	5	5	L	F

#### G CIRCUIT / EM

QS Single circuit	*
ce officie circuit	

### SHAPE / PATTERN

QS	Linear / straight	S	Τ
QS	Linear / straight + flex inset	S	F
	includes 1ft. field-cuttable section;	only	y
	available for 4' and 8' segments		

#### **(3)** DIMENSIONS IN INCH

os Linear 4'	48 I N
QS Linear 6'	72 I N
os Linear 8'	9611
Custom length	XXFT
(QS in 2' increments only)	

#### **PERFORMANCE**

• Up to 111lm/W efficiency

**BASO 4.0** 

- 500 / 955 lm/ft
- CRI > 80 & CRI > 90
- Damp rated



#### **MOUNTING**

Ceiling






Wall



#### FIELD-CUTTABLE FLEX

Down to 1/16"



# 10 Business Days for all QuickShip items

- Maximum quantity: 400'
- "QuickShip" must be clearly listed on PO.
- QuickShip items must be on Separate Purchase Order.
- QuickShip orders must be received with complete and correct catalog numbers.
- Variant request will not qualify for QuickShip program.
- QuickShip orders must be received before 2 pm EST. After 2 pm, shipping will be based on the next business day.
- QuickShip orders are based on standard XAL terms for payment.
- Order change of any type will affect shipping times.
- Partial shipments may be required based on current factory inventory.





# **Technical data**

	SIZE TYPE	LED COLOR TEMPERATURE	INPUT WATTS	DELIVERED LM TOTAL	LIGHT DISTRIBUTION	DELIVERED LM DIRECT	DELIVERED LM INDIRECT	OPTICAL EFFICIENCY	LUMINAIRE EFFICACY
BASO DIR e LED	ECT								
	4' linear 6' linear 8' linear	35K	18 W 27 W 36 W	2000 lm 3000 lm 4000 lm	100% down	500 lm/ft		76%	111 lm/W
e² LED	4' linear 6' linear 8' linear	35 K	36 W 54 W 72 W	3840 lm 5730 lm 7680 lm	100 % down	955 lm/ft		76%	106 lm/W

# Patterns top view

### LINEAR

Α	FIXTURES	CODE
48"	1'× 4' linear	ST-04FT
96"	1'x 8' linear	ST-08FT
144"	8' + 4' linear	ST - 12FT

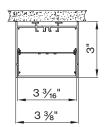


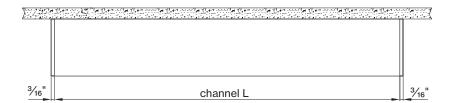


#### **DIMENSIONS**

**BASO 4.0** 

SURFACE direct

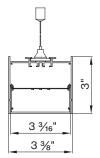




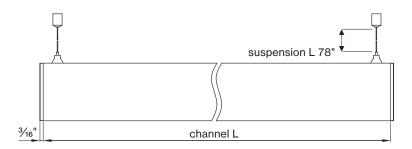
PENDANT

direct

direct / indirect









## **BASO** mounting instructions

Get access to the BASO 4.0 mounting instructions faster by scanning the QR code.

www.xalusa.com/resources/mounting-instructions/baso

